

# Green Woods Charter School

# 2022-2023 PSES Summary Report

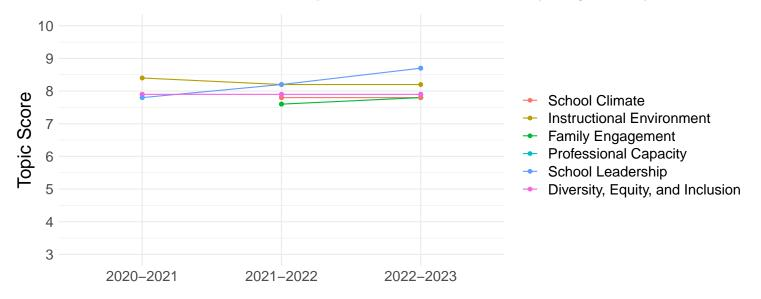
The Office of Research and Evaluation administers the annual **Philly School Experience Survey (PSES)** to District, Charter, and Alternative schools. The survey collects feedback from students, teachers, parents and guardians, school support staff, and school leaders to measure six key topics related to school improvement. For more information about the Philly School Experience Survey, please visit https://www.philasd.org/pses.

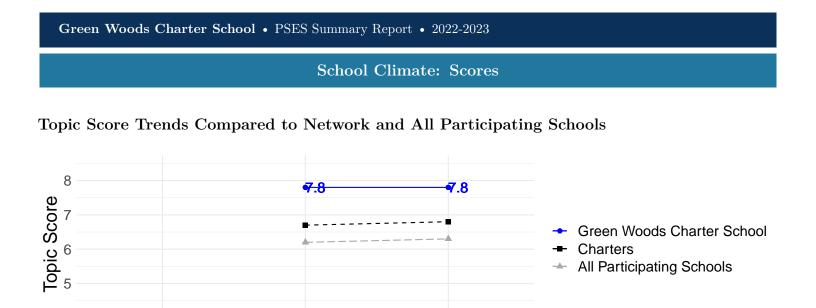
Survey Participation					
Student	Teacher	Parent/Guardian	Support Staff		
<b>79%</b>	<b>71%</b>	<b>40%</b>	<b>NA</b>		
-12 points (YOY)	-7 points (YOY)	+26 points (YOY)	NA points (YOY)		
Number of Responses:	Number of Responses:	Number of Responses:	Number of Responses:		
337 out of 428	32 out of 45	206 out of 520	NA out of NA		

Only students in grades 3-12 participate in the survey. Data is displayed for each survey group only when there are at least five respondents and the response rate meets a minimum threshold. The minimum response rate is 25% for students, teachers, and support staff and 10% for parents/guardians.

# **Topic Trends Over Time**

The graph below shows trends in the overall topic scores for this school over time. Some topic scores may be missing if response rate thresholds were not met. In 2020-2021, some topic scores are unavailable due to survey changes in that year.

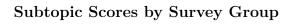




The School Climate topic score is the average of subtopic scores from the Student and Teacher surveys. All subtopic scores for these groups must be available to display the overall topic score. Note that School Climate topic scores are not available in 2020-2021 due to the absence of the Building Condition subtopic in that year (because of virtual learning).

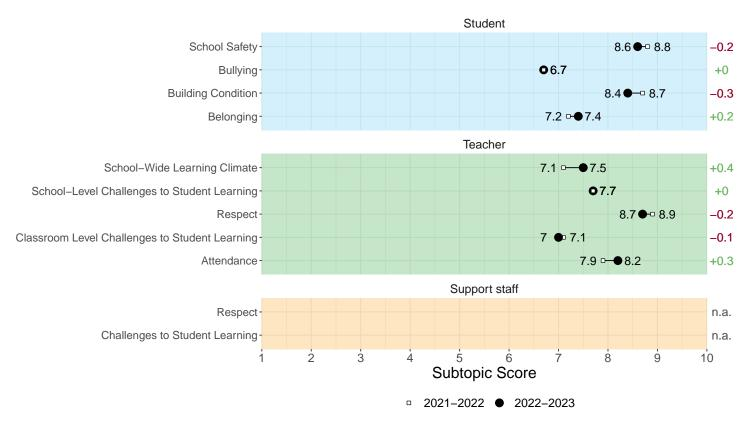
2022-2023

2021-2022



2020-2021

4



# School Climate: Key Questions

#### Student survey: How often are these things true?

When I am in school, I feel like I belong. The school building is in good condition.

- Other students treat me with respect.
- My school is clean.

I feel safe in the bathrooms in my school.

- I feel safe in my classes.
- I enjoy being in school.

# 48% 31% 17% 77% 19% 40% 41% 15% 57% 31% 16% 53% 30% 11% 79% 16% 16%

Most or all of the time Occasionally Rarely

#### Teacher survey: How much do you agree with the following statements?

Teachers at my school have high expectations for students.

Teacher morale is high at my school.

My school has a culture of using data to inform student-level interventions.

37%		57%		
23%	6	0%	17%	
57%		40	40%	

Strongly agree Agree Disagree Strongly disagree

#### Teacher survey: To what extent do you consider each of the following factors a challenge to student learning in your school?

Shortage of instructional support staff (e.g., teaching aides and reading specialists)

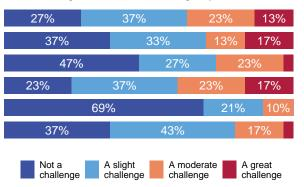
Shortage of other support staff (e.g., nurses, counselors, and security)

Lack of teacher planning time built into the school day

Lack of support for teaching special education students (i.e., students with IEPs)

Lack of support for teaching English Learners

Bullying

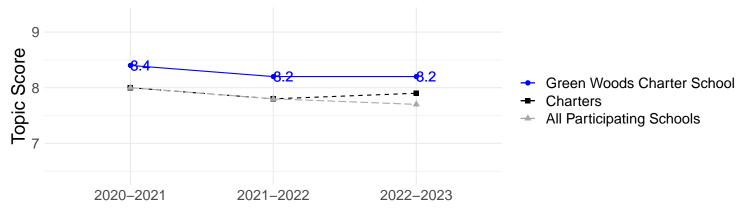


Never

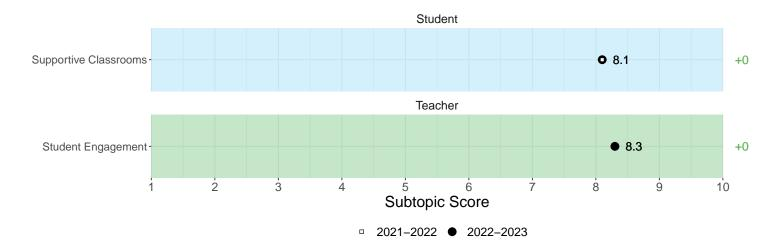


# Instructional Environment: Scores

# Topic Score Trends Compared to Network and All Participating Schools



The Instructional Environment topic score is the average of subtopic scores from the Student and Teacher surveys. All subtopic scores for these groups must be available to display the overall topic score.



# Instructional Environment: Key Questions

#### Student survey: How often are these things true?

There is at least one adult at school I trust. My teachers make sure I understand lessons before teaching something new. My teachers are willing to provide me with extra help if I need it. My school meets my learning needs.

In my classes we stay busy and do not waste time.

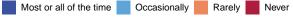
 73%
 13%

 54%
 28%
 12%

 64%
 28%
 1

 60%
 29%
 1

 23%
 51%
 21%



#### Teacher survey: How often are the following statements true about your classroom?

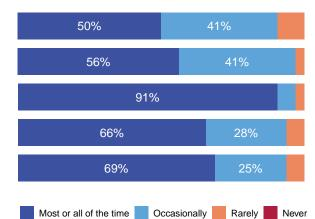
My students reflect back on what they have learned.

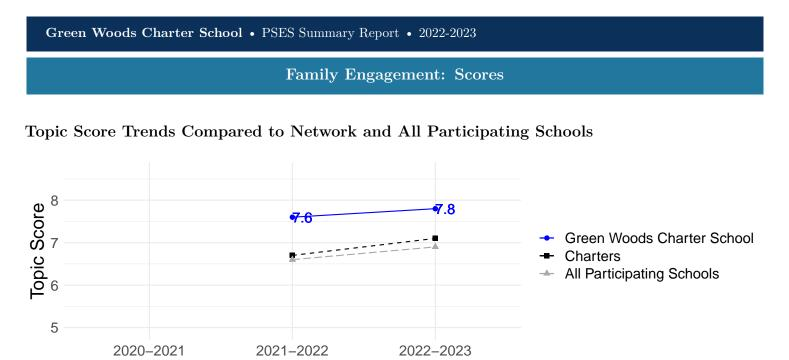
My students influence decisions regarding learning activities.

My students complete their assigned work.

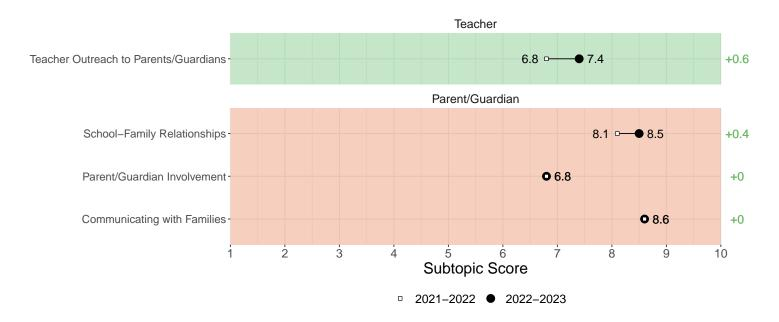
My students are interested in what we do in class.

I call on all of my students, even if they don't volunteer to answer questions.





The Family Engagement topic score is the average of subtopic scores from the Teacher and Parent/Guardian surveys. All subtopic scores for these groups must be available to display the overall topic score. Note that Family Engagement topic scores are not available in 2020-21 because the Teacher Outreach to Parents/Guardians subtopic was revised in 2021-2022.



My child's school gives me information about how I can help my child be successful in school.

My child's school communicates with me in a language I understand.

I know how to contact my child's teacher(s).

have been learning and doing in class

I feel welcome in my child's school.

education opportunities.

I am satisfied with the response I get when I contact my child's school with questions or concerns.



66%

62%

14%

34%

10%

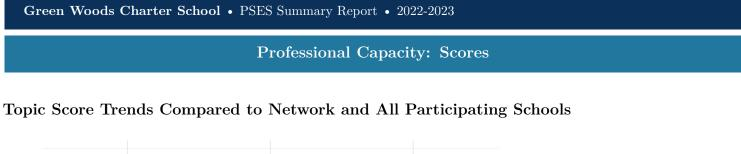
Green Woods Charter School • PSES Summary Report • 2022-2023

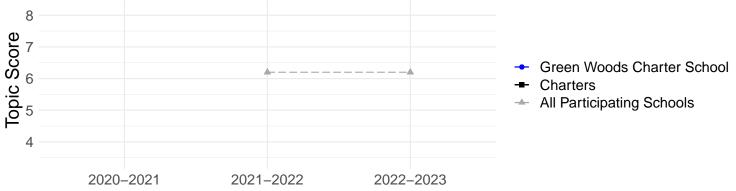
Send emails, newsletters, or notes home telling parents and guardians what they

Contact their parents and guardians when they are struggling academically

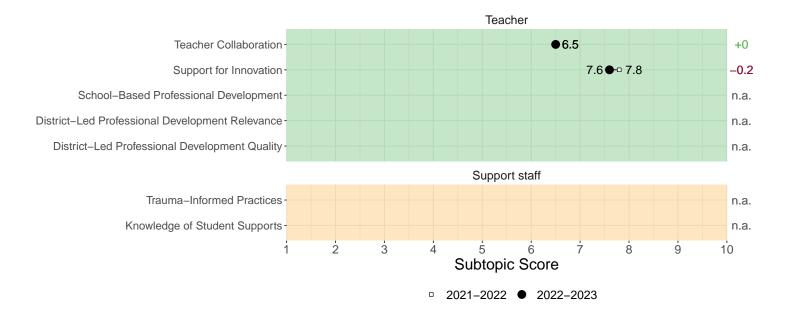
# Teacher survey: During this academic year, how often did you do the following for a typical student?

Family Engagement: Key Questions





The Professional Capacity topic score is the average of subtopic scores from the Teacher survey. All subtopic scores for this group must be available to display the overall topic score. Note that Professional Capacity topic scores are not available in 2020-21 because the Teacher Collaboration subtopic was revised in 2021-2022.



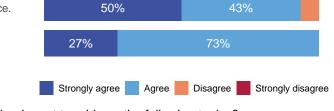
## Green Woods Charter School • PSES Summary Report • 2022-2023

# **Professional Capacity: Key Questions**

#### Teacher survey: How much do you agree with the following statements?

I am free to be creative in the teaching methods and strategies I use in my practice.

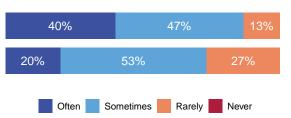
I am expected to continually learn and seek out new ideas.



### Teacher survey: How often, if at all, do groups of teacher(s) at your school meet to address the following topics?

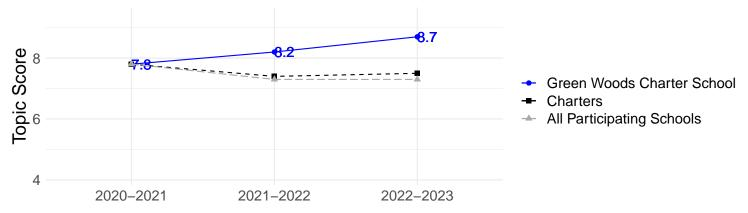
The individual learning needs of students

Effective instructional strategies

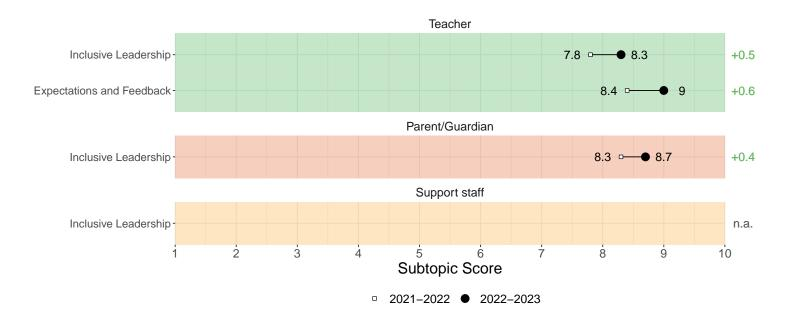




# Topic Score Trends Compared to Network and All Participating Schools



The School Leadership topic score is the average of subtopic scores from the Teacher and Parent/Guardian surveys. All subtopic scores for these groups must be available to display the overall topic score.



# School Leadership: Key Questions

#### Teacher survey: My principal/school leader:

Sets high standards for student learning.

Sets clear expectations for teachers.

Provides me with constructive feedback based on formal or informal observation(s) of my teaching.

Is committed to shared decision-making.

Encourages students to be involved in the school community.

66%	34%	
56%	41%	
72%	25%	
44%	53%	
56%	44%	
Strongly agree 📕 Agree 📕 Di	isagree Strongly disagree	

#### Parent and Guardian survey: How much do you agree with the following? The principal or school leader...

works to create a sense of community in the school.

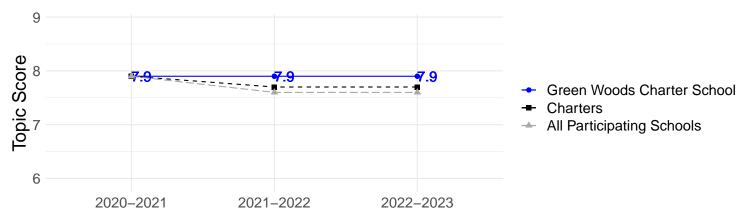
has a clear mission for the school.

69%	26%			
66%	31%			
Strongly agree Agree Disagree Strongly disagree				

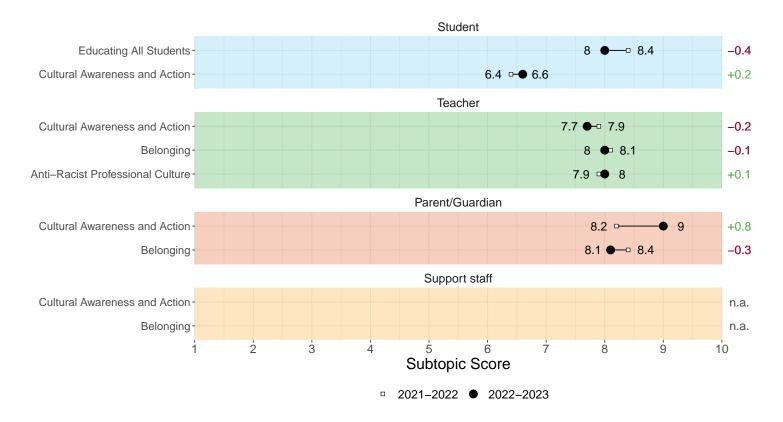


# Diversity, Equity, and Inclusion: Scores

# Topic Score Trends Compared to Network and All Participating Schools



The Diversity, Equity, and Inclusion topic score is the average of subtopic scores from the Student, Teacher, and Parent/-Guardian surveys. All subtopic scores for these groups must be available to display the overall topic score. Note that the student survey includes questions in this topic only for grades 6-12. Student response data is unavailable for schools serving only lower grades.



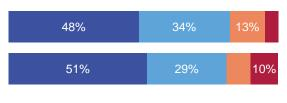
# Green Woods Charter School • PSES Summary Report • 2022-2023

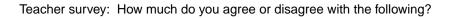
# Diversity, Equity, and Inclusion: Key Questions

# Student survey: How often do the following things happen?

Teachers encourage me to learn about people from different races, ethnicities, or cultures.

Students at my school treat people from different races, ethnicities, or cultures fairly.





Leaders at this school work to advance student equity.

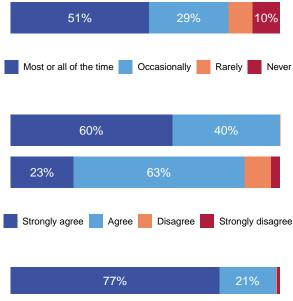
I am comfortable discussing race-related topics with my students.



## Parent and Guardian survey: How often do the following happen?

At school, my child learns about people from different races, ethnicities, or cultures.

Adults at my child's school treat people from different races, ethnicities, or cultures fairly.





**Technical Notes** 

tinyurl.com/PSESnotes



# Feedback Form

tinyurl.com/PSESfeedbacksurvey

